T680.01 IDENTIFICATION







Disassembly Instructions for Palm® Treo™ 680 Smartphone





Disassembly Instructions for Palm® Treo™ 680 Smartphone



T680.03 REMOVE STYLUS, BATTERY COVER AND BATTERY



Disassembly Instructions for Palm® Treo™ 680 Smartphone

T680.04 LIFT ANTENNA JACK COVER

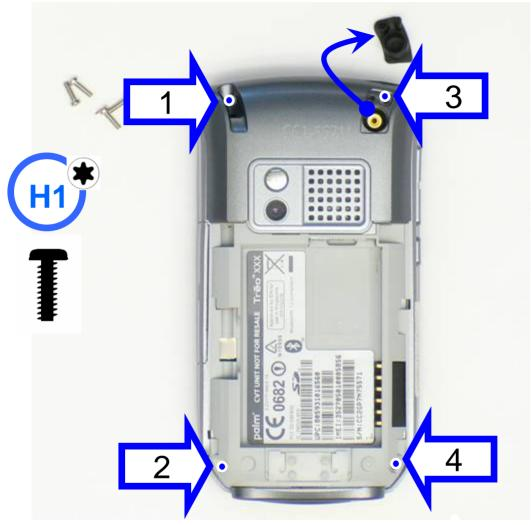




Disassembly Instructions for Palm® Treo™ 680 Smartphone







Disassembly Instructions for Palm® Treo™ 680 Smartphone




T680.07 OPEN CASE



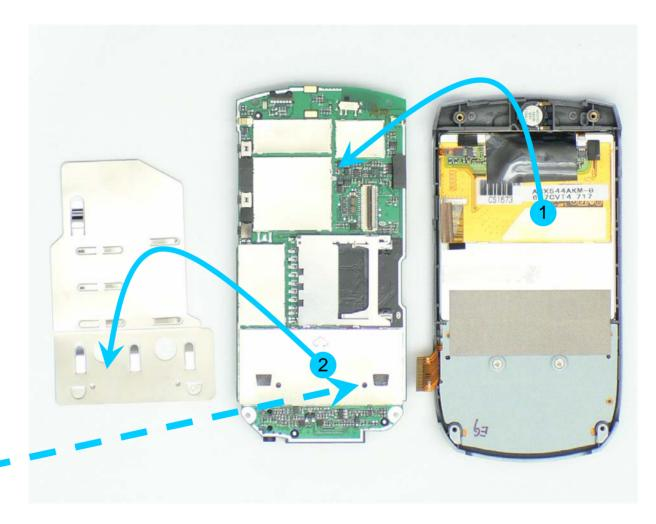
T680.08 REMOVE BACK COVER< IrDA WINDOW AND SLIDER, CONNECTOR BEZEL; OPEN KEYBOARD CONNECTOR





Disassembly Instructions for Palm® Treo™ 680 Smartphone



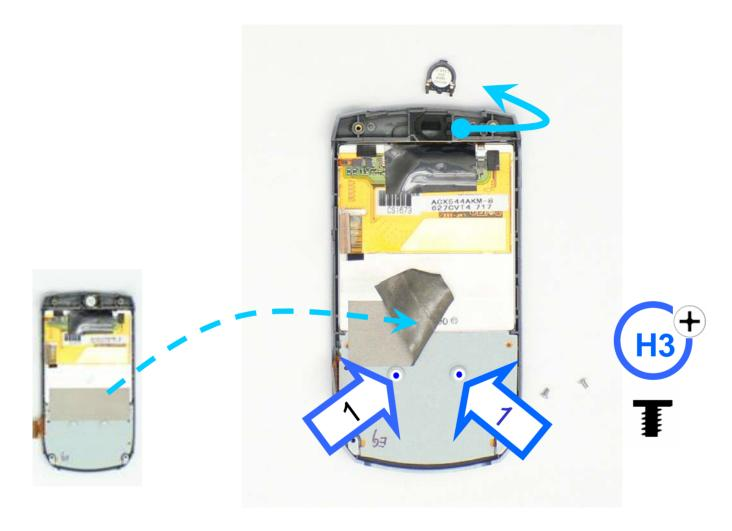




Disassembly Instructions for Palm® Treo™ 680 Smartphone

T680.10 REMOVE RECEIVER, TAPE AND KEYBOARD SCREWS (2)






Disassembly Instructions for Palm® Treo™ 680 Smartphone





T680.12 REMOVE VOLUME BUTTONS, STYLUS SPRING, MICROPHONE AND VIBRATOR






Disassembly Instructions for Palm® Treo™ 680 Smartphone

T680.13 REMOVE SPEAKER COVER










Disassembly Instructions for Palm® Treo™ 680 Smartphone

T680.14 REMOVE ANTENNA AND SPEAKER





Disassembly Instructions for Palm® Treo™ 680 Smartphone

T680.15 REMOVE SPEAKER COVER





Disassembly Instructions for Palm® Treo™ 680 Smartphone





Disassembly Instructions for Palm® Treo™ 680 Smartphone

PCBA





Disassembly Instructions for Palm® Treo™ 680 Smartphone